







#### **DESIGN HIGHLIGHTS**

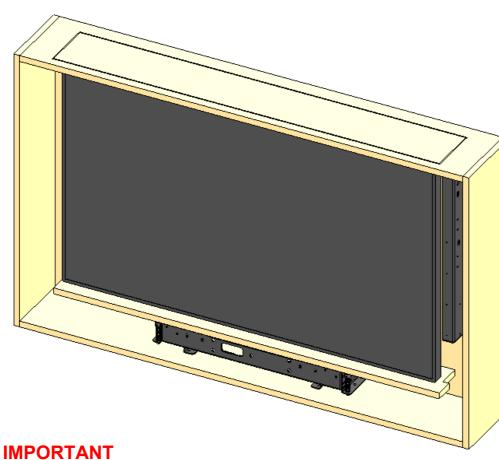
- Quiet smooth action at approximately 40mm [1.6] per second
- Full cable management
- Wide range of mounting options
- 24V DC motor. Suitable for direct DC supply
- Robust lifting beam

### **OPTIONS**

Heavy duty option

#### **NON-TELESCOPIC OPTIONS**

- Box Enclosure with Swivel
- Box Enclosure
- Advance & Rotate
- Custom screen back cover



#### **FUNCTION**

An electric mechanism to lift a flat screen television. Shown for use with a Telescopic Unit and Heavy Duty Electric Flap Unit.

#### **SUITABILITY**

Suitable for a total lifting weight of 30Kg [66lbs]

Maximum Screen Height 920mm [36.2]

Maximum Screen Depth 60mm [2.4]

Maximum Lift Distance 1495mm [58.9] (Top edge of screen to cabinet top)

Lift systems to suit different screen heights are available.

### **SPECIFYING**

Check screen mounting details and request a suitable mount plate

#### **CONTROL**

Supplied with basic infrared remote. Can be learnt by many learning remotes.

Also has switch control and RS232 so can be operated by relays, switches, Crestron / AMX or Lutron systems.

### **WARNING**

It is the responsibility of the installer to warn all potential end users of the dangers of interfering with mechanisms during operation

Mechanisms which lift or move weights need to be checked on a yearly basis for any damage which may result in an accident



tel: +44 (0) 1438 833 577

fax: +44 (0) 1438 833 565

moving audio visual solutions

## **Design Highlights**

A space efficient and robust lifting mechanism.

A robust 24V DC motor with a purpose made lead screw enables a quiet and smooth lifting action at approximately 40mm [1.6] per second.

High precision linear guideways ensure stability and durability of the beam to prevent any unwanted movement of the screen.

Adjustable UP and DOWN positions allow for a precise final setup within the cabinet.

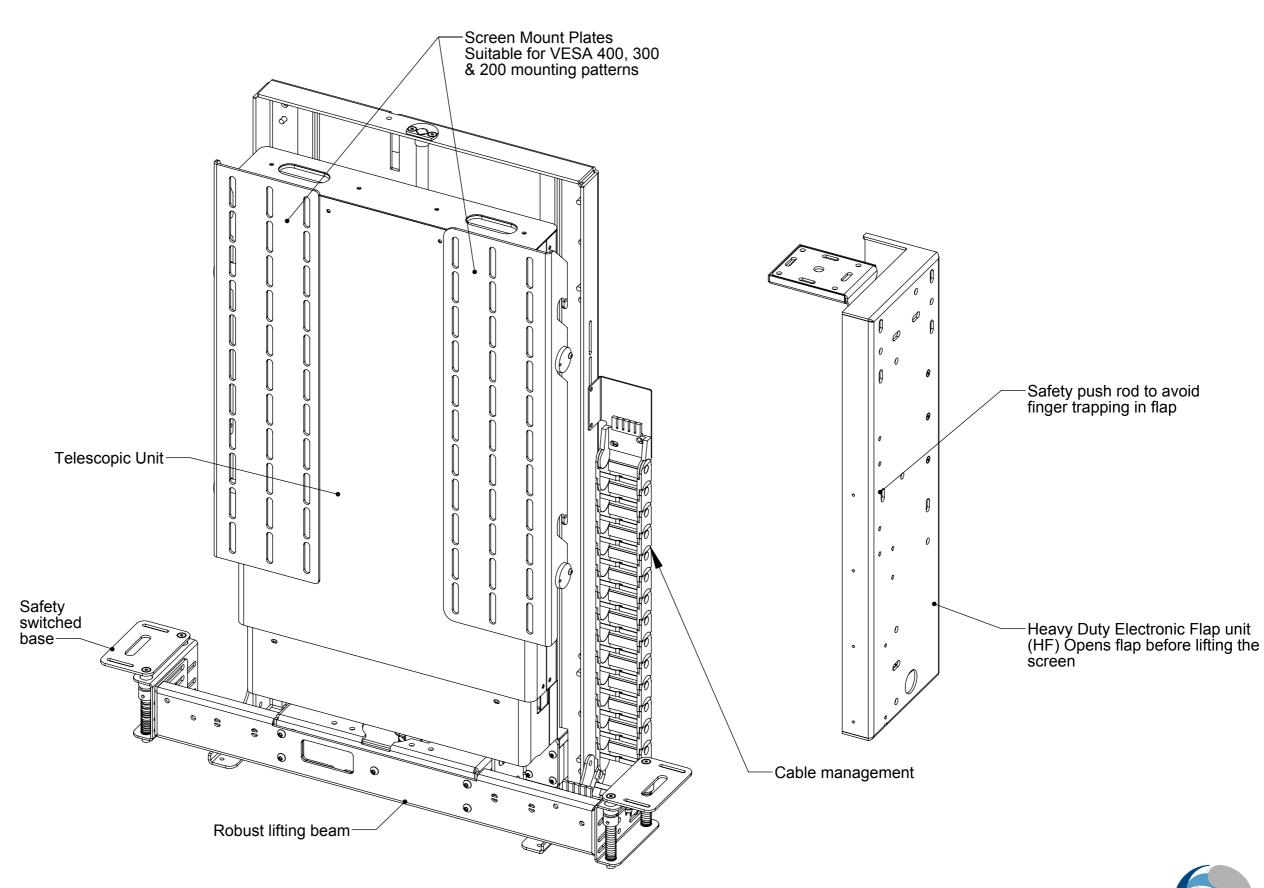
The safety switched base reduces the risk of damage to the mechanism or injury to the user by cutting power to the motor when there is an obstruction between the cabinet and base panel.

Full cable management protects all screen and power cables from damage and is easily accessible for future changes to the AV setup.

A wide range of mounting options are available to suit different screens and speaker arrangements.

The Heavy Duty Flap Actuator mechanism eliminates the need for a lid or box to be mounted around the screen.

The Telescopic Unit allows the screen to be lifted a further 575mm [22.6], producing a Maximum Lift Distance of 1495mm [58.9].



Maximum Possible Depth of Conduit 38mm [1.5]

**TOP VIEW** 

[23.6]

Recommended

cable exit point

moving audio visual solutions

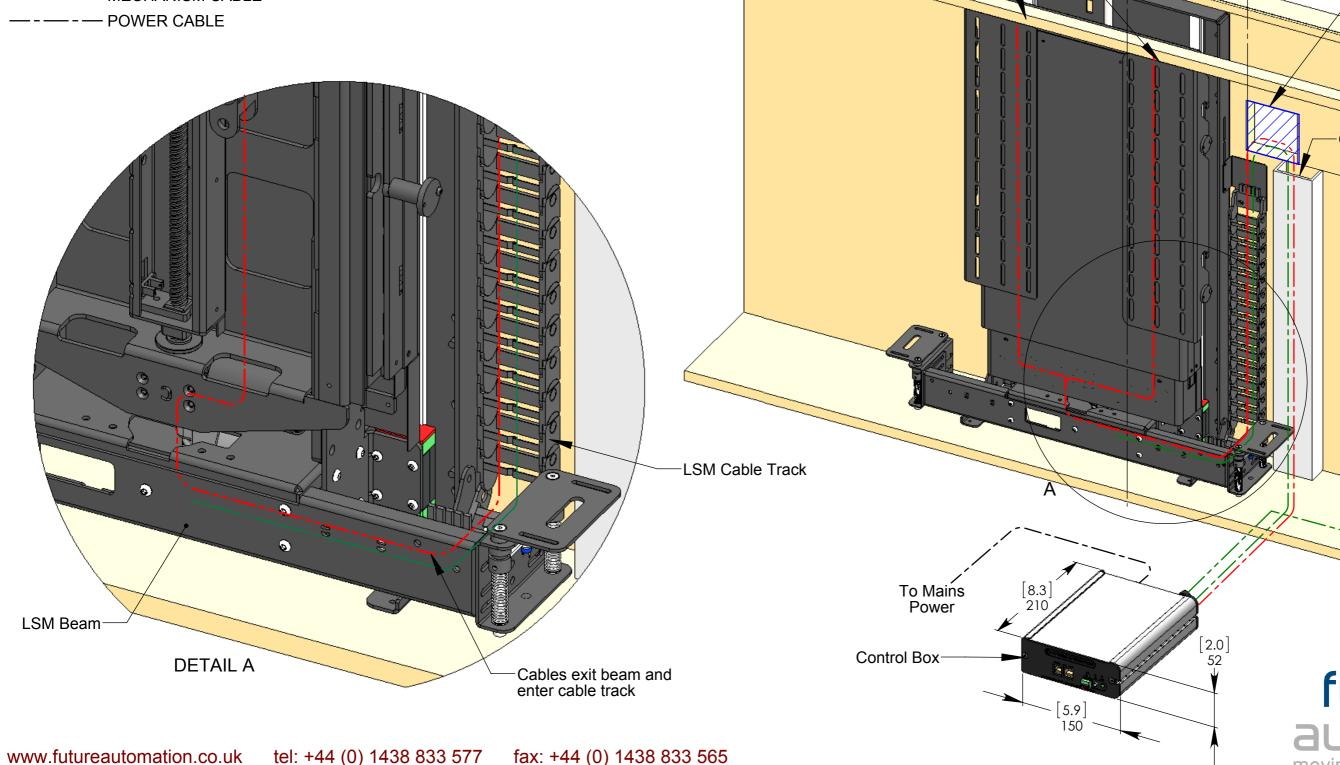
## **Cable Routing**

Screen Cables enter the top of the Telescopic Unit and are fed down through the Cable Track within. This can be accessed by removing the two front covers of the Telescopic Unit. The cables then pass through the LSM Beam and into the LSM Cable Track. Cables must be routed carefully to prevent any interference with the LSM beam as it operates.

Screen and Mechanism cables should be routed to a control box outside of the cabinet via an opening in the back of the cabinet or a conduit leading to the bottom.

tel: +44 (0) 1438 833 577

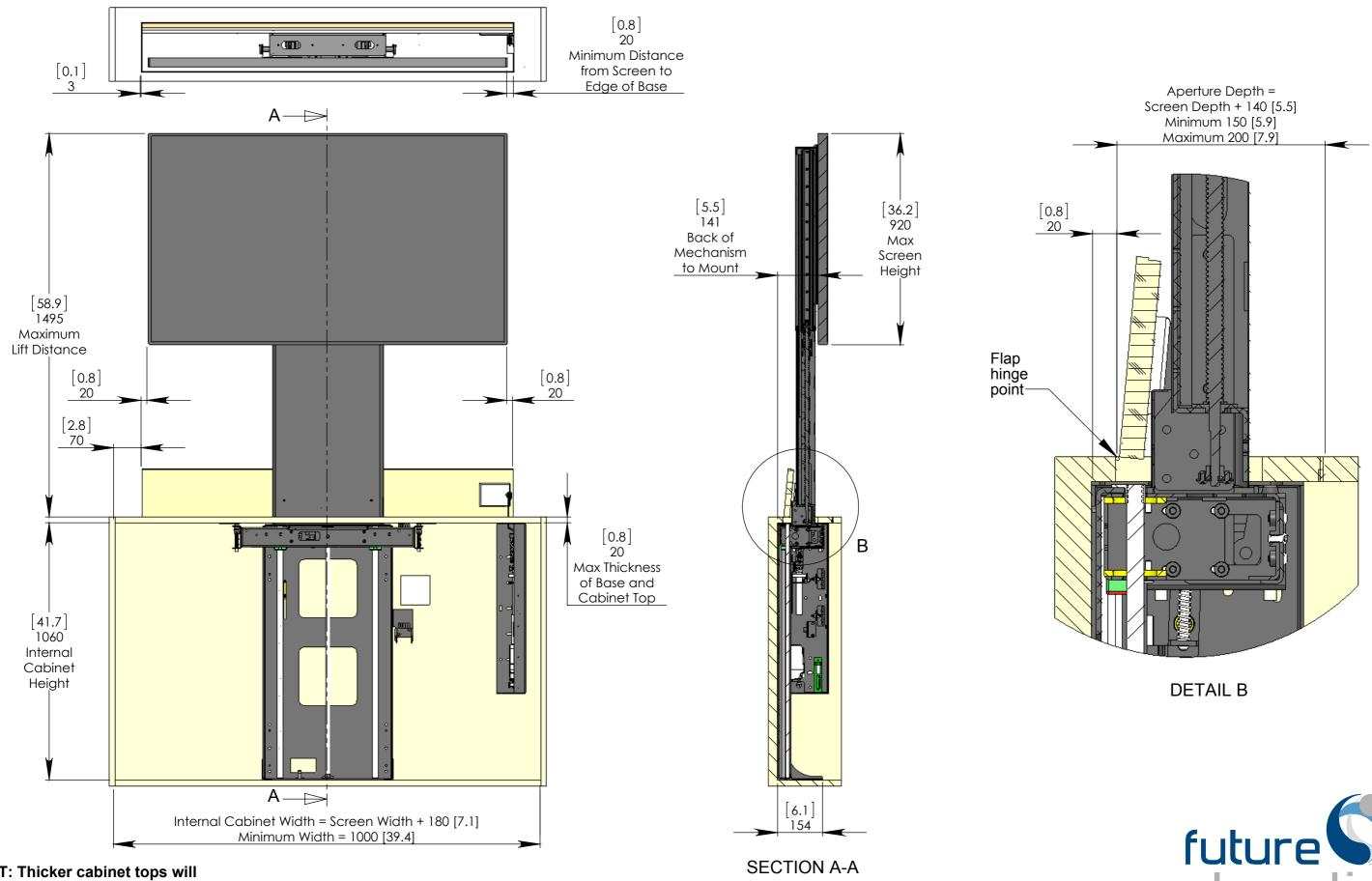
-- SCREEN CABLE - — MECHANISM CABLE



Screen Cables enter the Telescopic Unit here

# LSM TU HF 7 - Lift System Telescopic - Electric Heavy Flap

### **Mechanism Up - In Cabinet**

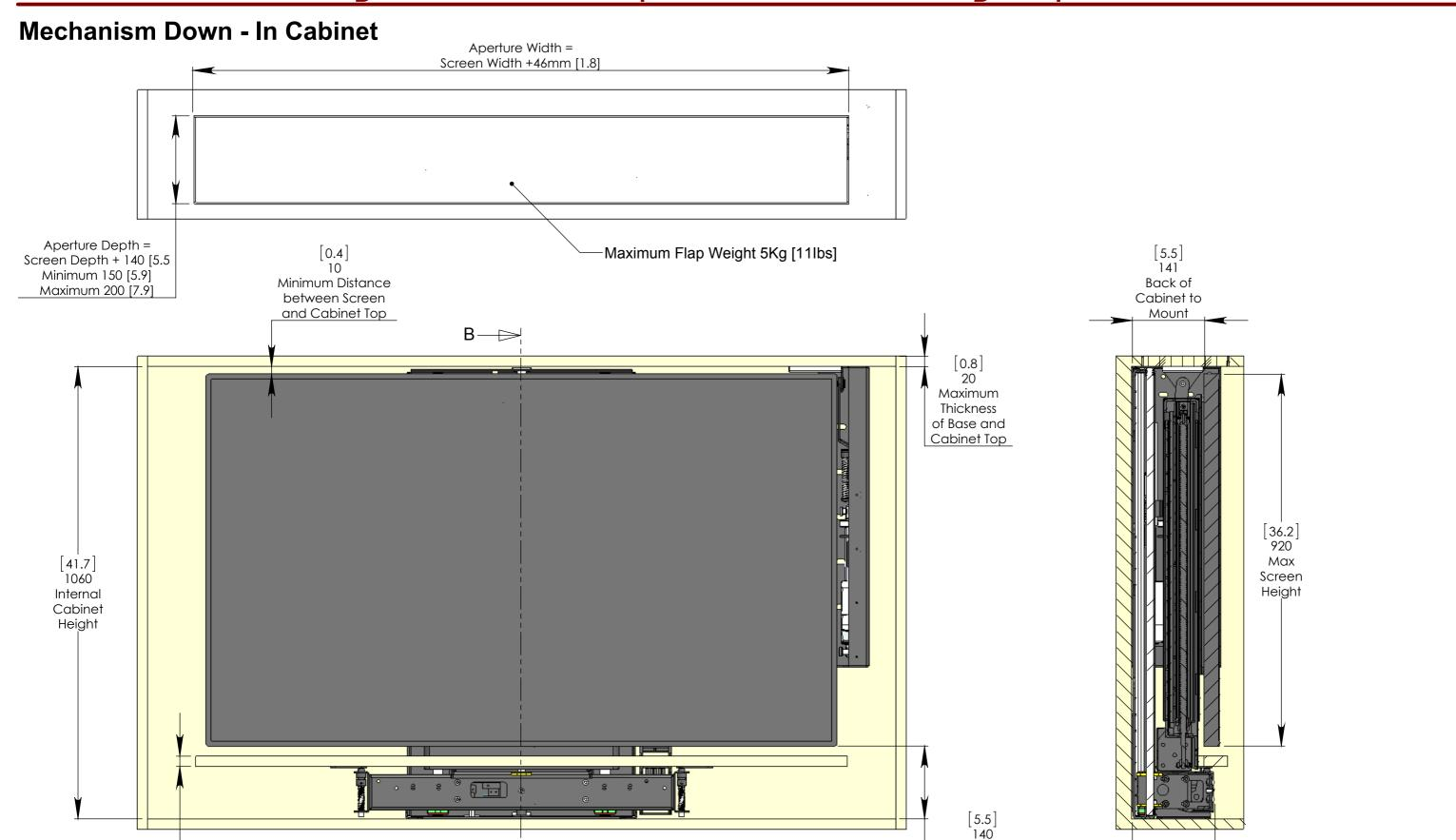


IMPORTANT: Thicker cabinet tops will require a reduced maximum screen height

www.futureautomation.co.uk tel: +44 (0) 1438 833 577 fax: +44 (0) 1438 833 565

moving audio visual solutions

# LSM TU HF 7 - Lift System Telescopic - Electric Heavy Flap



Minimum Screen

Height from Base of Cabinet

[6.5] 165

SECTION B-B

IMPORTANT: Thicker cabinet tops will require a reduced maximum screen height

[0.8] 20

www.futureautomation.co.uk tel: +44 (0) 1438 833 577 fax: +44 (0) 1438 833 565

 $B \longrightarrow$ 

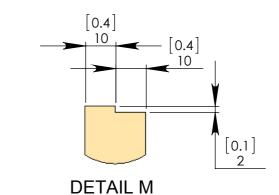
moving audio visual solutions

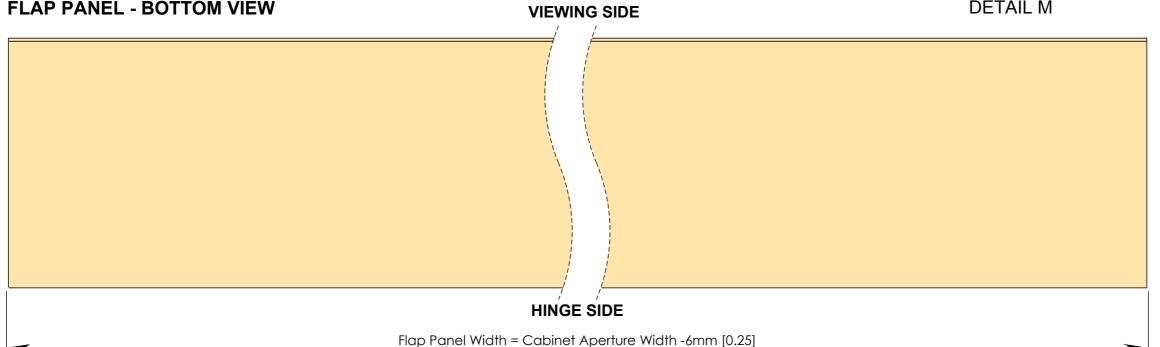
## **Base Panel and Flap Panel Details**

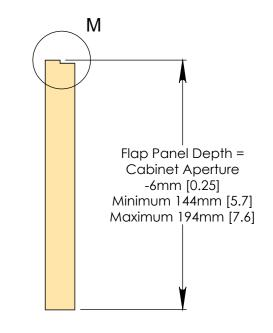
Flap depth dimensions are based on a 3mm thick piano hinge

Required flap dimensions may vary dependant on the hinge used

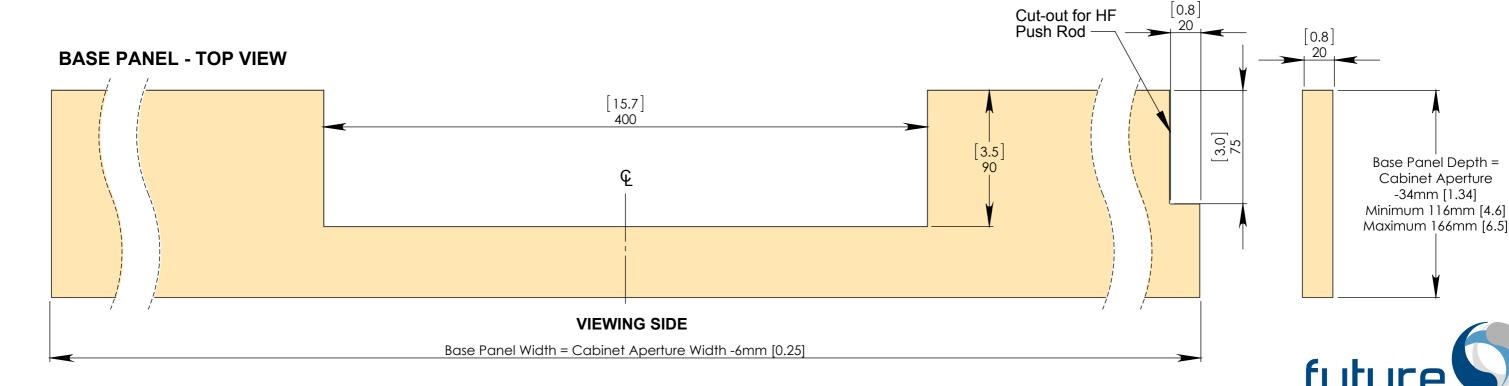
IMPORTANT: Flap Panel weight must not exceed 5Kg [11lbs]





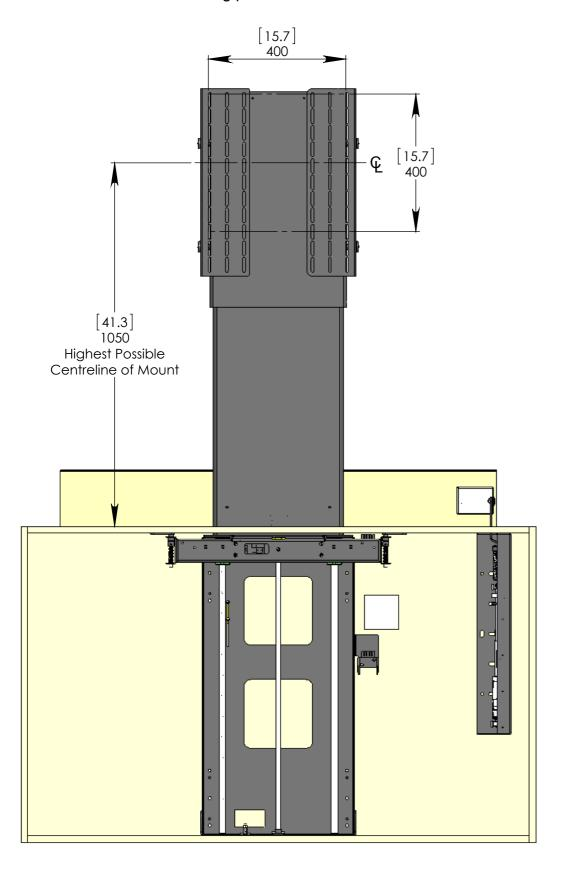


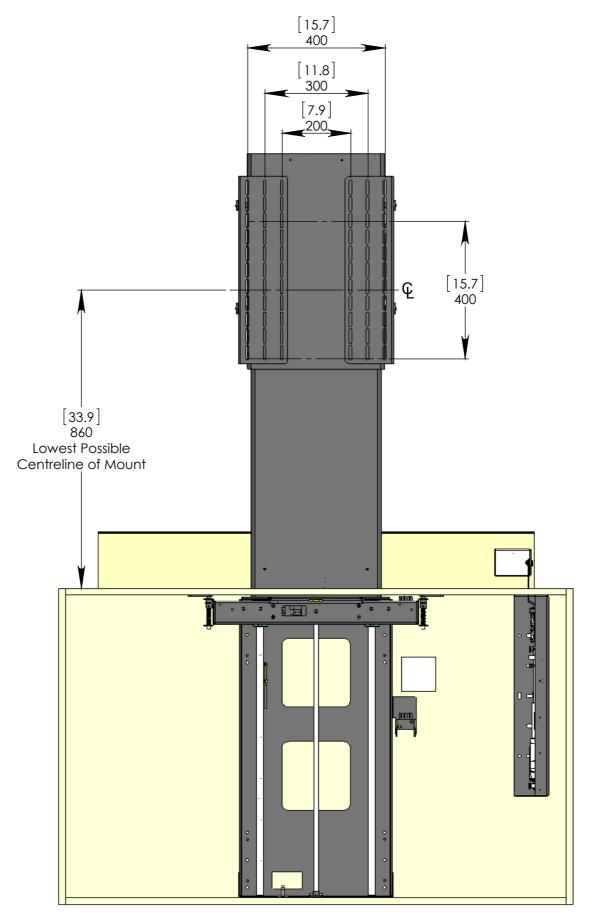
moving audio visual solutions



### **Screen Mount Adjustability**

A standard adjustable height VESA 400 mount is included. This is also compatible with VESA 300 and 200 mounting patterns

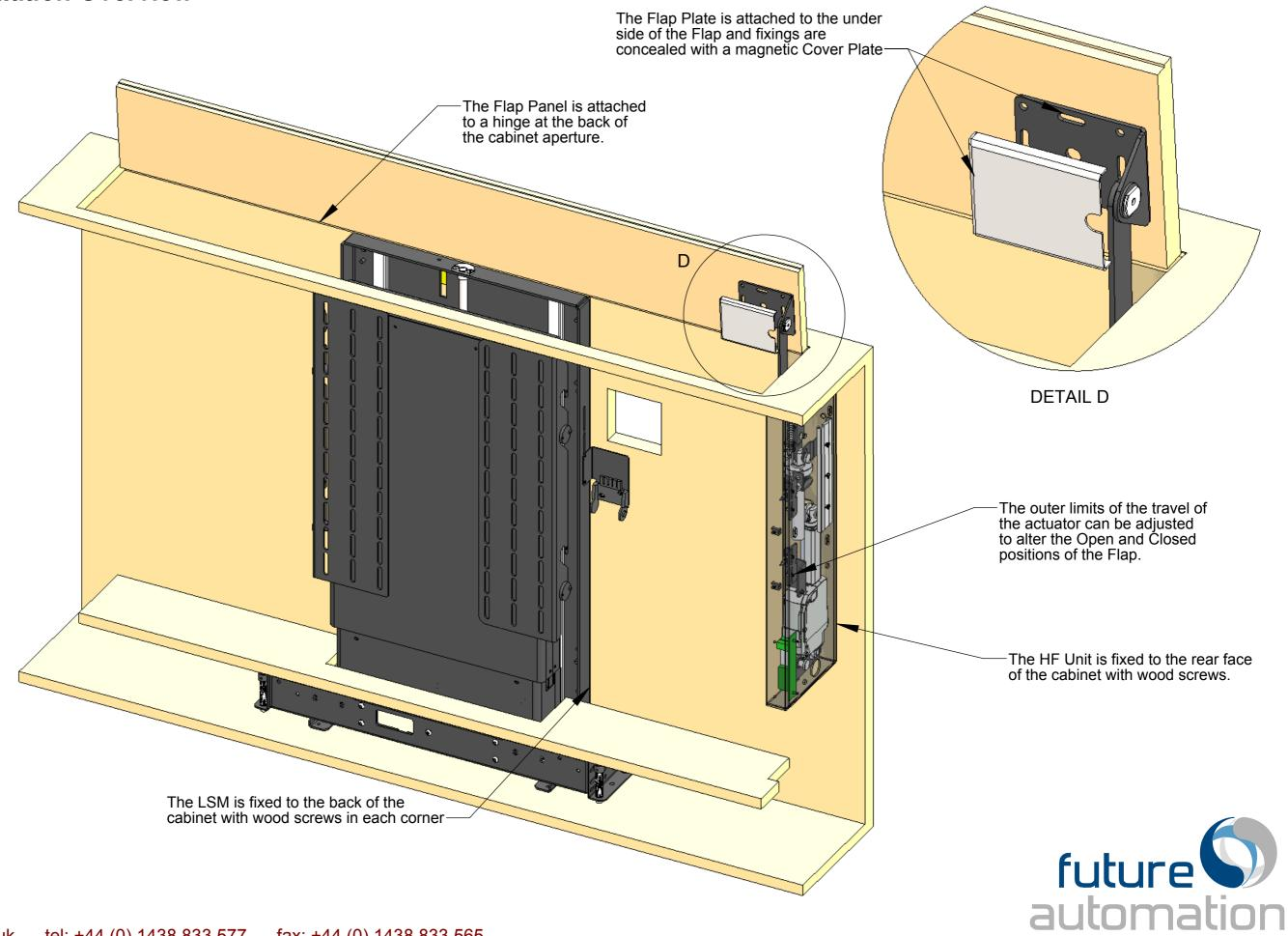






moving audio visual solutions

### **Mechanism Installation Overview**



moving audio visual solutions

### **Overall Mechanism Dimensions**

