

UK +44 (0) 1438 833577 **US** +1 (603) 742 9181 WWW.FUTUREAUTOMATION.NET

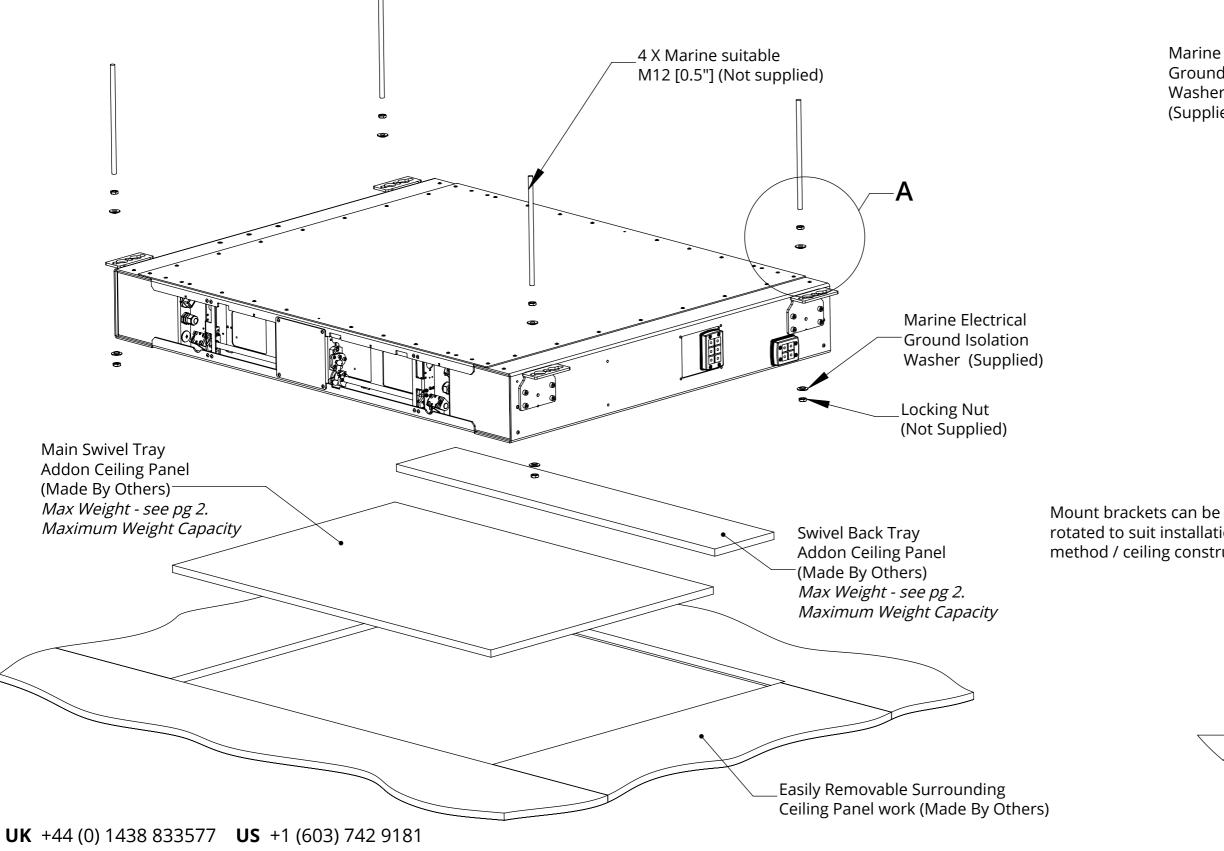


SPECIFICATION	MEASUREMENTS
Product Dimensions	1624mm [63 15/16"] W x 1202mm [47 5/16"] L x 195mm [7 11/16"] D
Product Weight	145Kg [320lb]
Maximum Screen Size (≤70mm D)	1130mm [44 1/2 "] W x 680mm [26 3/4 "] L x 70mm [2 3/4 "] D
Maximum Screen Size (>70mm D)	1130mm [44 1/2 "] W x 650mm [25 9/16"] L x 95mm [3 3/4 "] D
Maximum Weight Capacity	45Kg [99lb] Max Inc 10Kg [22lb] Max. Addon Ceiling Panel Main Hinge & 5Kg [11lb] Max. Panel Swivel Back Tray <i>*Assuming Screen Weight Biased Low (3/4 Screen Height)</i>
Packaging Dimensions	1670mm [65 3/4 "] W x 1360mm [53 9/16"] L x 440mm [17 5/16"] D
Shipping Weight	200Kg [441lb]
Maximum Rotation	90° on Hinge 180° CW and CCW on Swivel
Movement Type	Motorised
Control System	In IP66 Control box on 3m [10'] Loom
Power Supply Required	110V - 240V AC 50-60hz
Power Consumption Max.	720W
Power Consumption Standby	3W
Mounting Patterns Supported	VESA 400, 300, 200 W x 400, 300, 200 H
Control Options	IR Remote, RS232, Contact Closure
Product Options / Features	Specific B&O and Loewe mounts / adapters, Custom RAL paint finishes, Marine suitable ve
Package Contents	Mechanism, IR remote control
Environment	Marine Outdoor
Colour	WHITE - RAL9910 Satin Finish
Marine Suitable	Yes - Marine Locks for seucre stowing when not in use - Weatherproof when closed due to

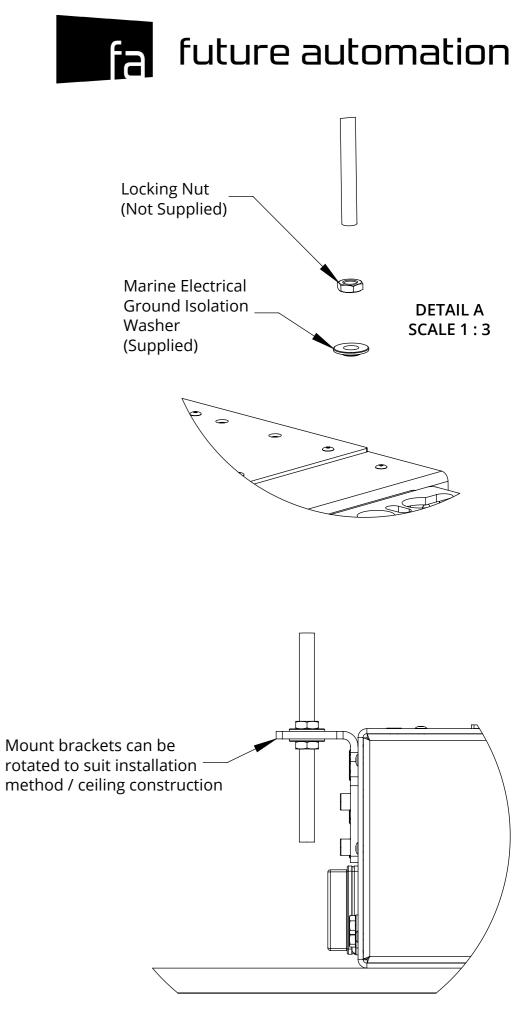




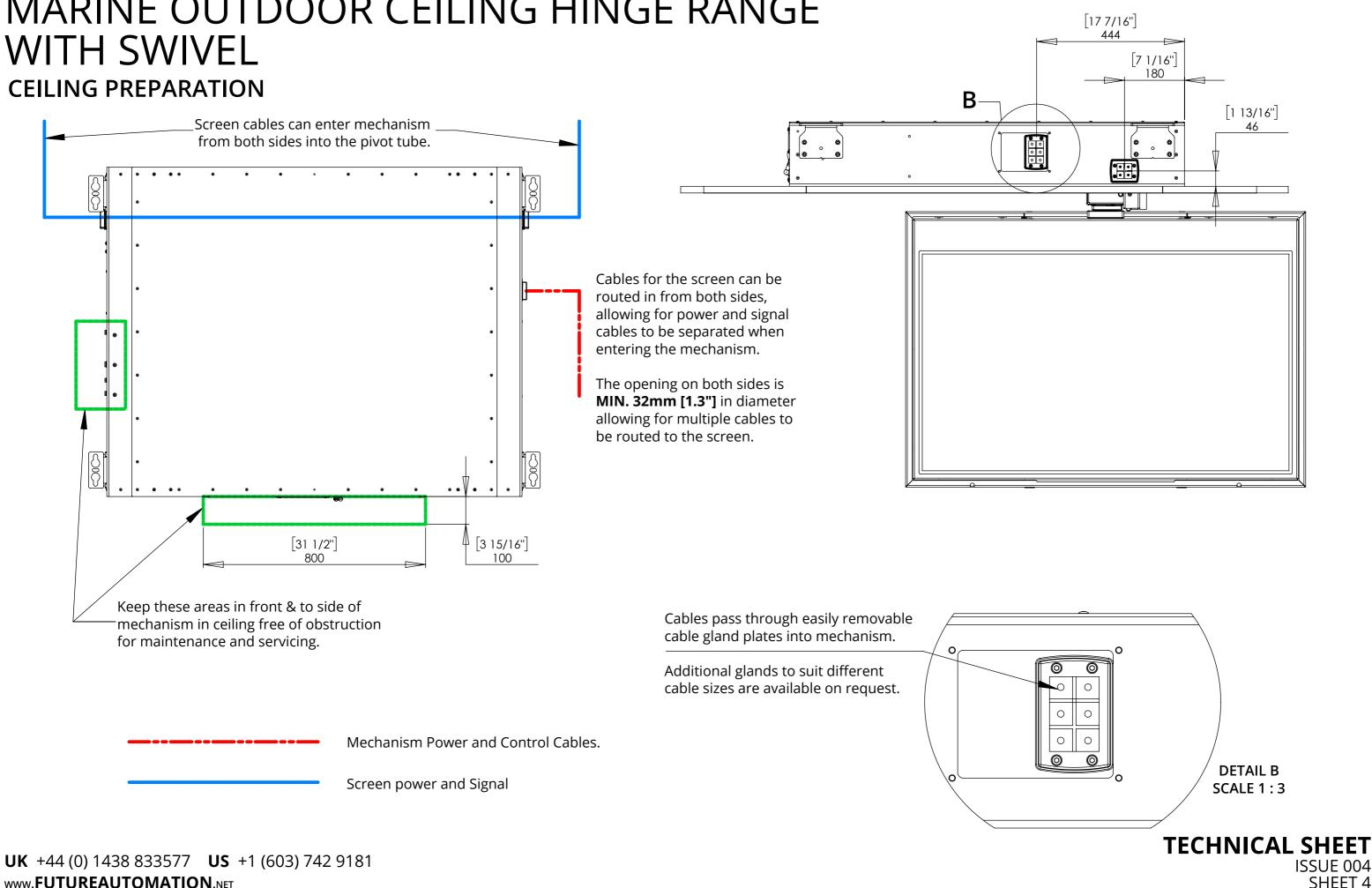
MECHANISM MOUNTING DETAILS



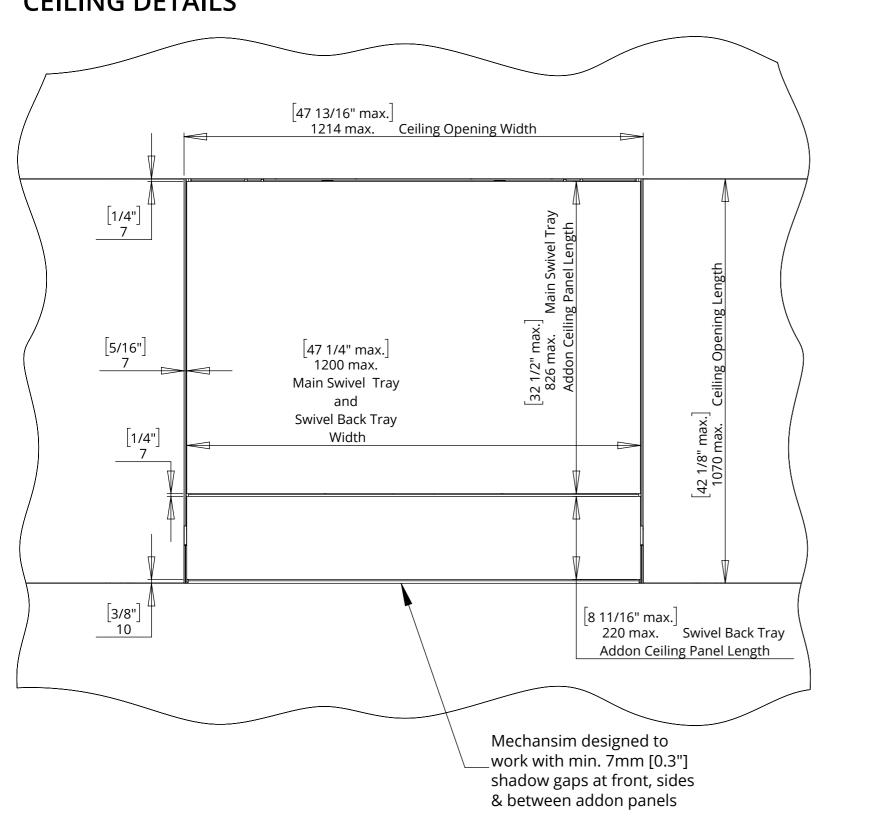
www.FUTUREAUTOMATION.NET



TECHNICAL SHEET ISSUE 004 SHEET 3



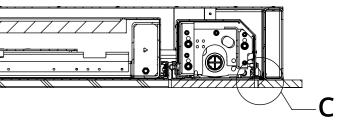
CHRS4-MO MARINE OUTDOOR CEILING HINGE RANGE WITH SWIVEL **CEILING DETAILS**

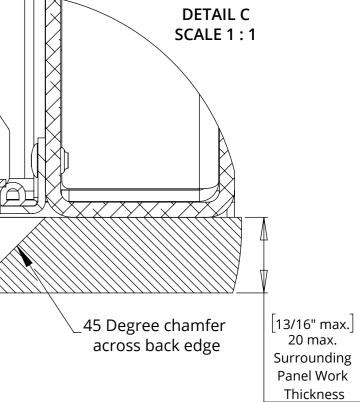


[13/16" max.] 20 max. 3/16" max. Addon Panel 5 max. Thickness

Ensure all panel work is the same thickness.

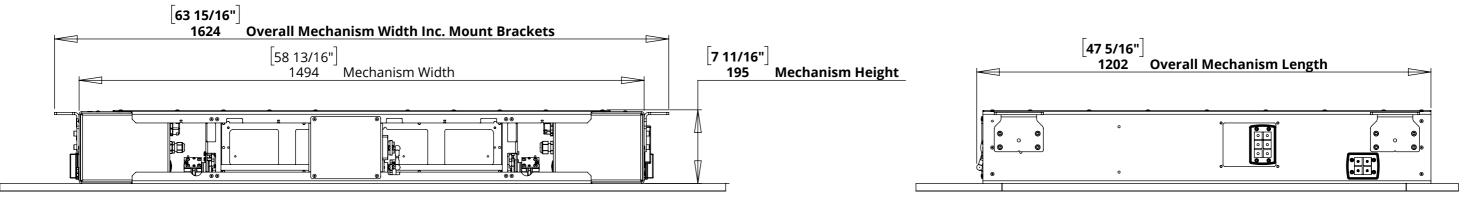
Weight of all addon panel work must be included in maximum mechanism lifting capacity.

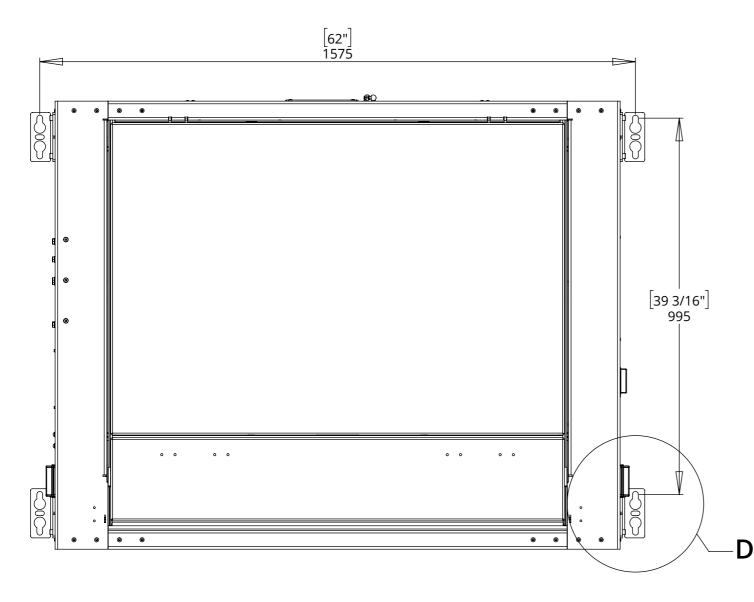






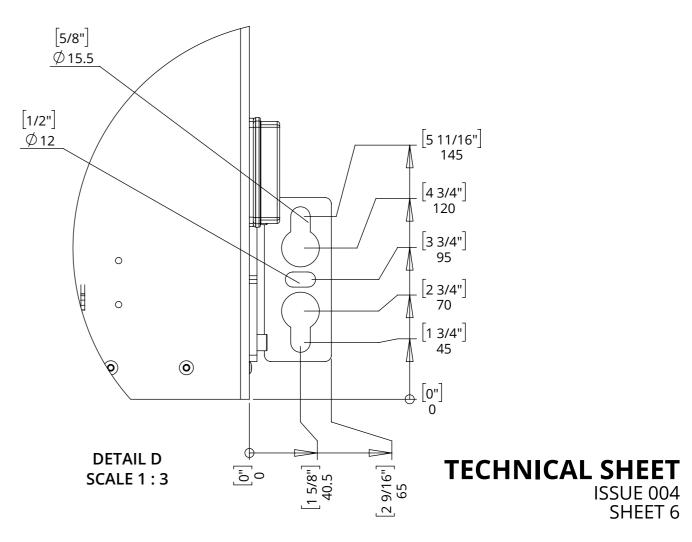
MECHANISM DIMENSIONS - CLOSED





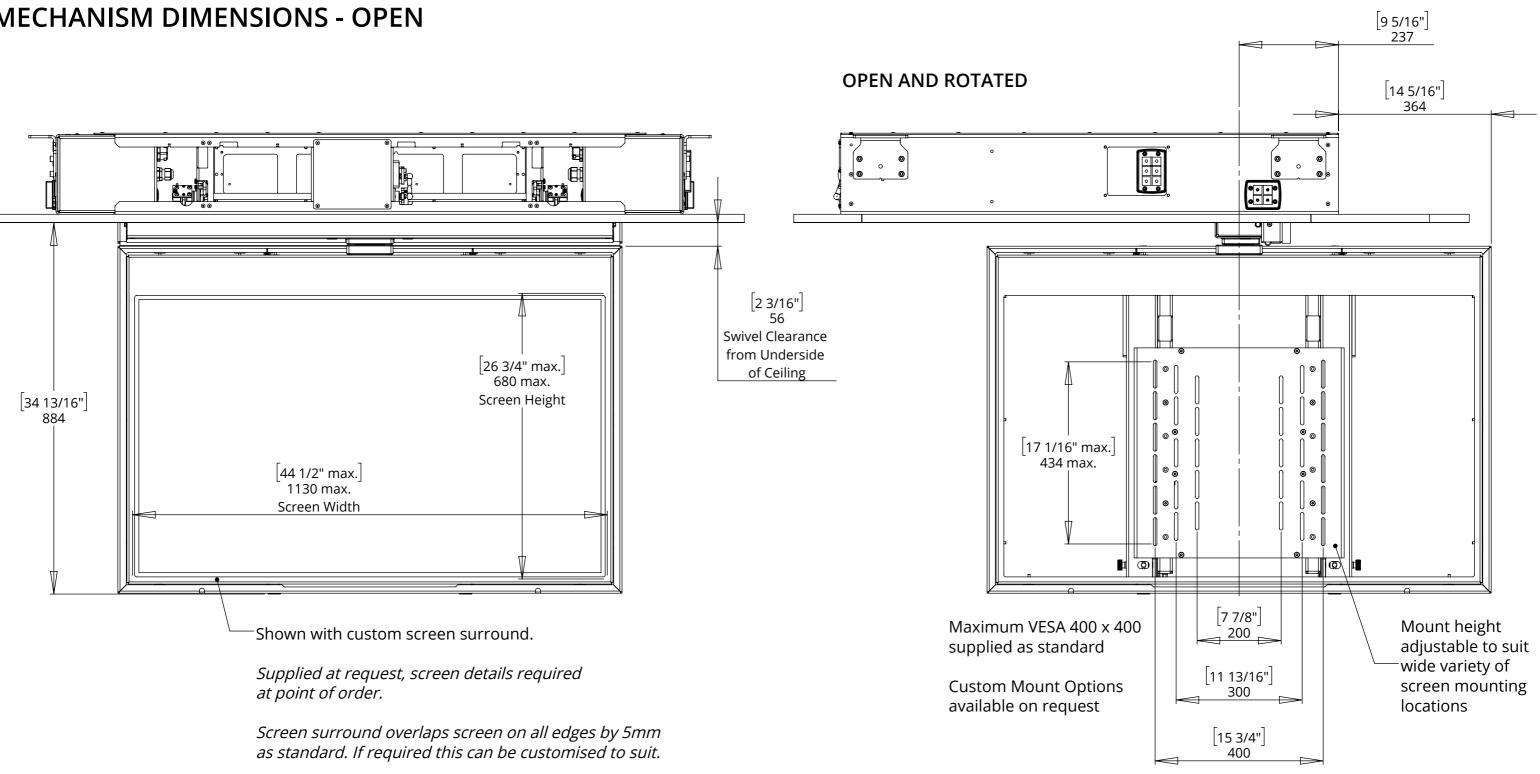
FIXING DETAIL

Mechanism mounted on M12 [0.5] Studding or fixed to underside of the ceiling joist structure, both using the mounting brackets installed on mechanism as standard



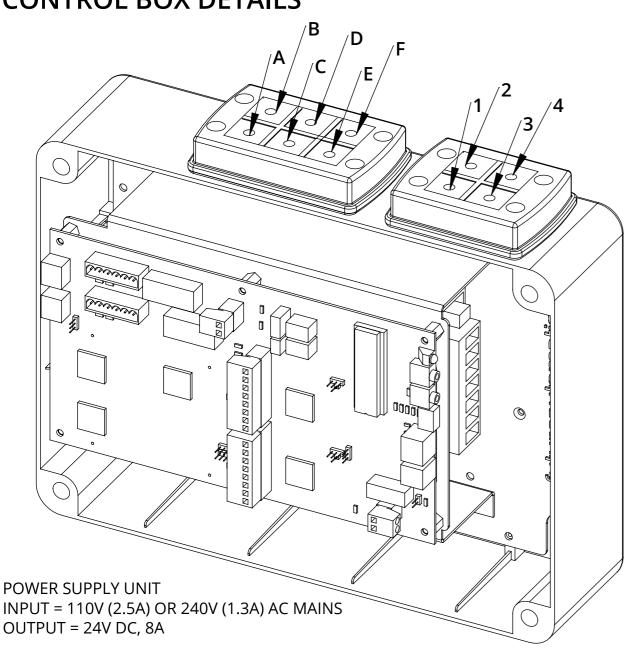
UK +44 (0) 1438 833577 **US** +1 (603) 742 9181 WWW.FUTUREAUTOMATION.NET

MECHANISM DIMENSIONS - OPEN





CHRS4-MO MARINE OUTDOOR CEILING HINGE RANGE WITH SWIVEL **CONTROL BOX DETAILS**



NOTES

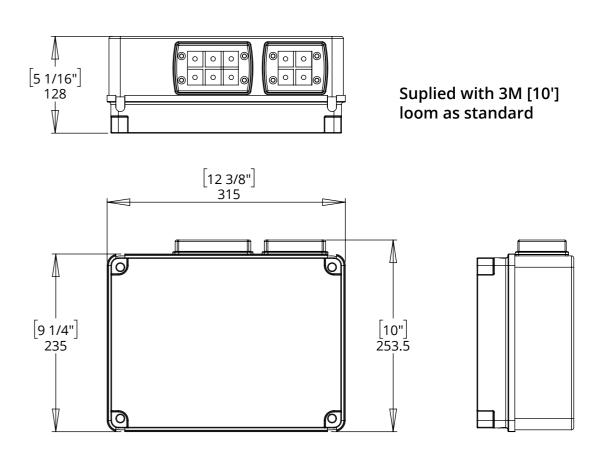
- ENCLOSURE IS RATED TO IP56 / GLANDS ARE RATED TO IP66
- ENCLOSURE AND LID FIXINGS ALL MADE FROM GEWISS GW PLAST 75.
- ENCLOSURE MATERIAL SUITABLE FOR TEMPERATURES +60 C TO -25 C.
- POWER SUPPLY UNIT (PSU) WILL ALLOW 110V OR 240V AC INPUT. THE SAME PSU IS USED FOR EU OR US MAINS SUPPLIES.
- OTHER THAN CONTROL CABLES, ALL CABLES TERMINATE AT CONTROL BOARD VIA STANDARD PHOENIX CONNECTORS.
- CABLE LOOM LENGTH SUPPLIED AT APPROX. 3m [118"]. LOOM CAN BE EXTENDED UP TO MAXIMUM OF APPROX. 10m [400"].
- MINIMUM CABLE BEND RADIUS 63.75mm [2.5"].

UK +44 (0) 1438 833577 **US** +1 (603) 742 9181 WWW.FUTUREAUTOMATION.NET

IP66 Multicable Glands.

Supplied with standard set of glands to suit mechanism control cables.

- Hinge Motor A + IN / OUT SW A.
- Β. BLANK
- C. Swivel Motor Power / Signal
- BLANK D.
- E. Marine Catch Power / Signal
- FA Internal IR Reciever Cable F.
- Control Board Power 3 Core Mains 1.
- Cat 5e 8 core RS232 interface 2.
- Cat 5e 8 core Contact Closure interface 3.
- FA IR Receiver Cable 4.





future automation

- (1 x 8 core) 8.5mm [0.33"] dia. (EU SPEC: 0.34mm² US SPEC: 22AWG)

- (1 x 8 core) 8.5mm [0.33"] dia. (EU SPEC: 0.34mm² US SPEC: 22AWG)

- (1 x 8 core) 8.5mm [0.33"] dia. (EU SPEC: 0.34mm² US SPEC: 22AWG) - 3mm [0.12"] dia. (EU SPEC: 0.12mm² US SPEC: 25AWG)

6mm [0.25"] dia. (EU SPEC: 0.75mm² US SPEC: 18AWG) 5mm [0.2"] dia.(EU SPEC: 0.2mm² US SPEC: 24AWG) 5mm [0.2"] dia.(EU SPEC: 0.2mm² US SPEC: 24AWG) 3mm [0.12"] dia.(EU SPEC: 0.12mm² US SPEC: 25AWG)

> **TECHNICAL SHEET ISSUE 004** SHEET 8